ADLS-60 series

60W Enclosed Type Switching Power Supply





■ Features:

- Constant voltage design
- Universal AC input / Full range
- Protections: Short circuit / Overload / Over voltage / Over Temperature
- Cooling by free air convection
- Slim case size
- Low price



MODEL	ADLS-60-12	ADLS-60-24		
OUTPUT				
Rated Voltage	12V	24V		
Rated Current	5A	2.5A		
Rated Power	60W			
Voltage Adjustment – potentiometer VIP1	10.8 ÷ 13.2V	21.6 ÷ 26.4V		
Line Regulation	± 1%			
Load Regulation	± 2%			
Tolerance [3]	± 5%			
Ripple & Noise (max.) [2]	320mV _{P-P}			
Setup, Rise Time [4]	500ms, 30ms / 230VAC at full load			
Hold up Time	30ms / 230VAC at full load			
INPUT				
Voltage Range	100 ÷ 264VAC			
Frequency Range	47 ÷ 63Hz			
Efficiency (typ.)	80%			
AC Current (typ.)	1.2A / 115VAC, 0.55A / 230VAC			
PROTECTIONS				
	Range: 105 ÷ 150% of rated current			
Overload	Type: hiccup mode, auto-recovery.			
Short Circuit	Type: hiccup mode, auto-recovery.			
O constitues	Range: 105 ÷ 150% of rated voltage			
Over voltage	Type: hiccup mode, auto-recovery.			
Over Temperature	Range: 110°C ± 10°C (detected by the main IC)			
Over Temperature	Type: hiccup mode, auto-recovery.			

ADLS-60-spec-EN-R3 28.01.2019 1/2

ADLS-60 series

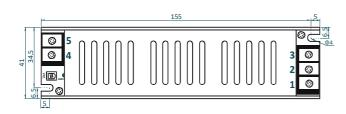
60W Enclosed Type Switching Power Supply



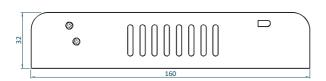
WORKING ENVIRONMENT		
Working Temperature	-20°C ÷ 50°C	
Working Humidity	20 ÷ 90% RH non-condensing	
Storage Temperature and Humidity	-40°C ÷ 80°C, 10 ÷ 95% RH non-condensing	
SAFETY AND EMC REGULATIONS		
Safety Standards	Compliance to EN61347-1, EN61347-2-13	
Withstand Voltage	I-P/O-P: 1.5kVAC; I-P/GND: 1.5kVAC; O-P/GND: 0.5kVAC	
EMC Emission	Compliance to EN55015	
EMC Immunity	Compliance to EN61547	
Harmonic Current	Compliance to EN61000-3-3; EN61000-3-2	
OTHERS		
Lifetime	12 000Hrs for input 230VAC, 20°C ambient temperature, full load	
Dimensions	160 x 41 x 32mm (L x W x H)	
Weight and Packing	0.18kg; 100pcs./ctn; ctn weight and dimensions: 21kg; 46 x 39.3 x 27cm	
EAN Code	5190213511193891	

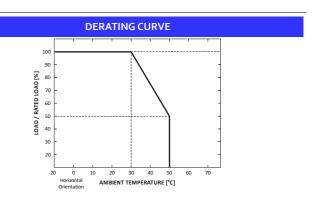
- 1. All parameters NOT specially mentioned are measured at 230VAC input, rated load and 25°C of ambient temperature.
- 2. Ripple & noise are measured at 20MHz of bandwidth by using a 12" twisted pair-wire terminated with a 0.1μF i 47μF parallel capacitor.
- 3. Tolerance includes set up tolerance, line regulation and load regulation.
- 4. Setup and rise time is measured from 0 to 90% rated output voltage.
- 5. Power supply is considered as component not indented to apply by end-user. Power supply meets safety and EMC standards however the final equipment with power supply must be re-quality to comply with EMC Directives.

MECHANICAL SPECIFICATION



TERMINAL PIN NO. ASSIGNMENT				
PIN No.	Assignment	PIN No.	Assignment	
1	Frame Ground: GND	4	Output: +V	
2	Input: AC/N	5	Output: -V	
3	Input: AC/L	VR1	Output voltage adjustment	
		LED1	Power On indication	





ADLS-60-spec-EN-R3 28.01.2019 2/2